

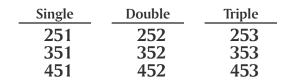
# CONVECTION FLO SERIES GAS DECK OVENS



Job _	Item	#

## GAS DECK OVENS





# Model 451 with optional casters

### **SPECIFICATIONS**

BAKERS PRIDE Convection Flo Series gas Deck Ovens are designed for high volume pizza and all-purpose operations.

Ovens may be stacked three high. Oven exteriors are all heavy-gauge, type 403 stainless steel and are fully insulated for cooler outer temperatures and consistent interior temperatures.

Interior oven frame is constructed of 1/4" (6mm) heavy-duty angle iron frame, completely welded to form a single, unitized section. The oven body and lining are then welded to the framework.

Oven interiors are manufactured of high-heat resistant 16-gauge aluminized steel. Doors are fully insulated, spring balanced with tubular steel handles and will remain open or closed until moved.

All models feature independent, operator-controlled top & bottom heat control damper.

Convection Flo Series features a  $300^{\circ}-650^{\circ}$  F ( $149^{\circ}-343^{\circ}$ C) throttling thermostat, 8" (203mm) interior deck height with 1 1/2" (38mm) thick Cordierite hearth decks (steel decks optional) and are supported by a 1/4" (6mm) angle iron frame.

Combination gas control incorporates a manual gas valve, pilot safety and pressure regulator. Easily removable, slide-out, heavy-duty flame diverters distribute the burner flame uniformly in the burner chamber. A 3/4" (19mm) NPT gas connection is located on the left side and left rear of oven - operator/installer may choose.

Heavy-duty, 7-gauge hot rolled steel legs are standard and finished with durable Bakertone.

1 Year limited parts and labor warranty standard.

### STANDARD FEATURES

- 60,000 to 80,000 BTUH per deck, natural or LP gas (LP not CE approved
- □ 300°-650° F (149°-343°C) throttling thermostat
- ☐ Top & bottom heat control damper
- ☐ Combination gas controls with valve, regulator & pilot safety
- ☐ Heavy-duty, slide-out flame diverters
- 8" (203mm) interior deck heights with 1 1/2" (38mm) thick Cordierite hearth decks
- All stainless steel exteriors
  - Aluminized steel interiors
- Spring balanced, fully insulated doors
- Side or rear gas connections
- ☐ 7-Gauge legs
- Fully insulated throughout
- ☐ 1 Year limited part and labor warranty

### **OPTIONS & ACCESSORIES**

- ☐ Steel decks
- ☐ 150°-550° F (65°-288°C) thermostat
- Set of 4 casters two with locks
- Stainless steel leg covers
- Special height legs
- Steam Injection
- Automatic oven starter
- Draft flue for direct vent (not available on CE units)

### **CERTIFICATIONS**

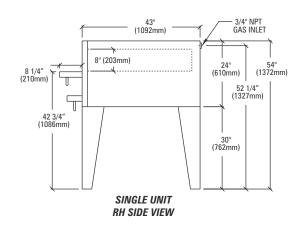


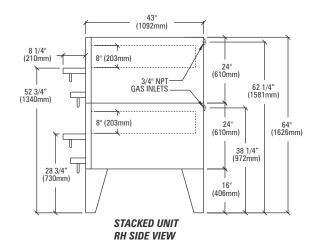


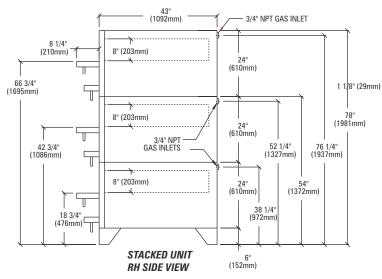


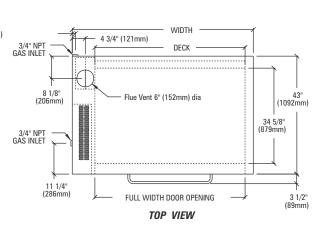












### ALL DIMENSIONS NOMINAL

SHIPPING INFORMATION											
Shipping Weight Carton Dimensions Crate Size											
Model	Lbs.	Kilos	Wi Inches	dth ı mm	De <sub>l</sub> Inches	pth ı mm	Hei Inches	ght mm	Cubic Feet	Cubic Meter	
251	820	372	53	1346	40	1016	37	940	44.4	1.4	
351	958	434	52	1321	36	914	72	1829	76.2	2.7	
451	1093	496	52	1321	36	914	72	1829	76.2	2.7	

Shipping Class # 70 Each oven ships separately Hearth decks & legs ship in separate cartons

SPECIFICATIONS											
		Deck Si	ze		. #			Overall Dir	nensions		
Model			Heig		Decks	Wi		De		*Hei	•
Monei	Inches	mm	Inches	mm		Inches	mm	Inches	mm	Inches	mm
251	36x34 1/2	914x876	8	203	1	48	1219	43	1092	54	1372
252	36x34 1/2	914x876	8	203	2	48	1219	43	1092	64	1626
253	36x34 1/2	914x876	8	203	3	48	1219	43	1092	78	1981
351	45x34 1/2	1143x876	8	203	1	57	1448	43	1092	54	1372
352	45x34 1/2	1143x876	8	203	2	57	1448	43	1092	64	1626
353	45x34 1/2	1143x876	8	203	3	57	1448	43	1092	78	1981
451	54x34 1/2	1372x876	8	203	1	66	1676	43	1092	54	1372
452	54x34 1/2	1372x876	8	203	2	66	1676	43	1092	64	1626
453	54x34 1/2	1372x876	8	203	3	66	1676	43	1092	78	1981

<sup>\*</sup> Height includes 30" (762 mm) standard legs on models 151,3151,4151 \* Height includes 16" (406 mm) standard legs on models 152,3152, 4152





MUST BE SPECIFIED AT TIME OF ORDER

STANDARD

GAS SUPPLY							
Model	BTUH	KW	CONNECTION				
251	60,000	18	3/4"				
351	70,000	21	3/4"				
451	80,000	24	3/4"				

Each oven requires separate gas connection CE certification not available in LP gas

MINIMUM CLEARANCES								
Non-Combustible Construction* Combustible Construction** Inches   mm   Inches   mm								
Left Side	0	0	1	25				
Right Side	0	0	3	76				
Rear	2	51	3	76				

<sup>\*</sup> In European Community Countries and North America. In NON-COMBUSTABLE locations only \*\* In European Community Countries only in COMBUSTIBLE locations. NOT for North America.





<sup>\*</sup> Height includes 6° (152 mm) standard legs on models 153,3153,4153 CF approved units may only be stacked two high