salva











modular NXE-3009-P3 S435 Advance

FEATURES

Electrical polyvalent oven for trays formed by three modules or independent chambers apilables that allow to mount the oven so that it adapts to the current and future needs of the client.

STRUCTURE

Oven door

Double low-emissivity glass.

The glass is easy to replace and to clean.

Reinforced insulation for high temperatures (400°C)

Allogenic lighting

Adapted for Pizza

Ceramic heating elements Cemented Pizza Stone floor.

Advance Control Panel

It allows adapting the program and the regulation of the ceiling, floor and front heating elements.

Optimization of heat loss with an independently controlled front heat curtain.

NEWS

Lower consumption •

The POWER MASTER CONTROL system allows it to operate 33% bellow nominal power.

Better baking .

The system of electrical resistances crossing the ceramic bricks, the heart of the SALVA modular oven, ensures excellent baking.

More programs .

The new control panel has up to 100 different programs allowing different baking phases.

Connectivity .

The E-FUTURE control panel means it can connect to the internet via the SALVA LINK program and be controlled from any mobile device.

Temperature •

The cooking temperature is up to 400°C due to the additional reinforcement of the baking chamber

OVEN COMPOSITION AND DETAILS

1 Top module Essential.

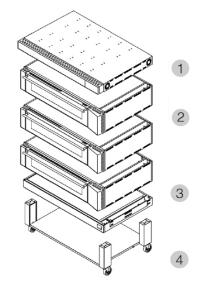
Height: 165 mm.

2 Base

Essential. Height: 150 mm.

4 Support NXE-435/02

Legs height: 530 mm. Wheels height: 200 mm.



	Total kW	V	Α	Hz	BOCPD
NXE-P1 Single Connection	12.6 kW 3Ph+G	204-240	32.5	50/60	40 Amp.
NXE-P1 Single Connection	12.6 kW 3Ph+G	204-240	32.5	50/60	40 Amp.
NXE-P1 Single Connection	12.6 kW 3Ph+G	204-240	32.5	50/60	40 Amp.
Total Connection	37.8 kW 3Ph+G	204-240	97.6	50/60	125 Amp.

Weight: 900Kg

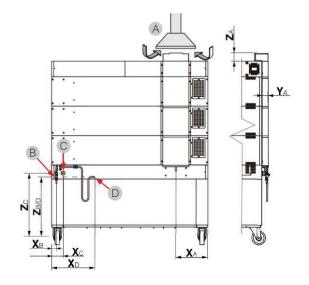
Three modules NXE-P1 Height: 315 mm/module. Capacity: 12 pizzas Ø 30cm Total capacity: 36 pizzas Ø 30cm

INSTALLATIONS IN DETAIL

A Baking chamber fumes chimney It is recommendable to use a standard independent insulated damper of 200 mm (6.9") inside diameter.

B Electric power supply

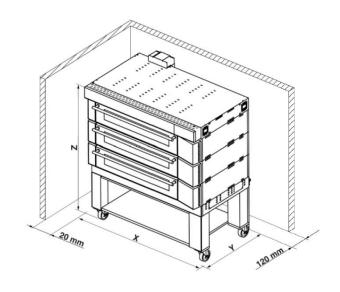
The electrical connection should be performed by authorized professionals, following the rules in force in each country.



		X	Υ	Z
A	Baking chamber	353,5	73	1015,5
A	fumes chimney	333,3	/3	1013,3
В	Electric power supply	126	-	993

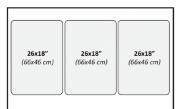
GENERAL DIMENSIONS

2



X	Υ	Z
1912 mm	1331 mm	1895 mm

Facilities location (mm) =



	.2"	12"	12"	12"
(30	(cm)	(30 cm)	(30 cm)	(30 cm)
	12" (cm)	12" (30 cm)	(30 cm)	(30 cm)
	12" (cm)	12" (30 cm)	12" (30 cm)	12" (30 cm)
6				

Surface per deck: 1,28 m^2

Capacity per deck: 3 tray (66x46 or 75x45) 12 pizzas 30 cm Ø



Phone: (416) 663-3051 Email: info@igloo400.com